



Living Experiences of Post-secondary Student Homelessness:

Mobilizing Despair & Hope From Post-Secondary Students Across Canada

Project Lead for the PSSH Research Network – Dr. Eric Weissman, UNB SJ

Lisa Mader & Louise Fear, NSCC

11/08/2023

ACKNOWLEDGEMENTS

This work is [done in collaboration with] or [funded by] Making the Shift, a member of the Networks of Centres of Excellence Canada Program. Making the Shift is funded by the Government of Canada's Networks of Centres of Excellence program. The opinions and interpretations in this publication are those of the author and do not necessarily reflect those of the Government of Canada.

Ce travail est effectué (en collaboration avec) ou (financé par) Vers un chez-soi, un membre du programme canadien Réseaux de centres d'excellence. Changer de direction est financé par le gouvernement du Canada, par le biais du programme des Réseaux decentres d'excellence. Les opinions et interprétations contenues dans cette publication sont celles de l'auteur et ne reflètent pas nécessairement celles du gouvernement du Canada.







Agenda

- Who and Where we are
- A Brief History
- Methodology
- Global Scan
- Distribution & Demographics
- Student vs Staff Perspective
- Recommendations
- Next Steps & Conclusion



11/08/2023 CAEH23



Who and Where we are





Why do this work? - A Brief History

Housing
Needs Report
at NSCC

Surveys:

- Red Deer Polytechnic
- University of Calgary

Emergency
Housing Program at
NSCC

Surveys:

- University of New Brunswick
- Lakehead University

UTILE Survey

2021

Ongoing PSSH Research Project Ongoing global Scan

A Growing Problem

Then:

- About 2,170,000 PS students in Canada.
- Close to 5% or 110,000 experience some form of homelessness each year.

Now:

- Nova Scotia served about 58,760 students from 2021-2022
- ~9% of the student respondents identified as being unhoused.



Outreach and Global Scan

Conduct Interviews

Gather and Clean Transcripts

Qualitative Data Extraction

Quantitative Techniques on Extracted Data



600+ articles

- -80% peer reviewed
- ~25% of articles focus on resilience
- <10% focus on historically marginalized homeless
- <5% focus on structural support systems

300+ Resources; 150+ Programs

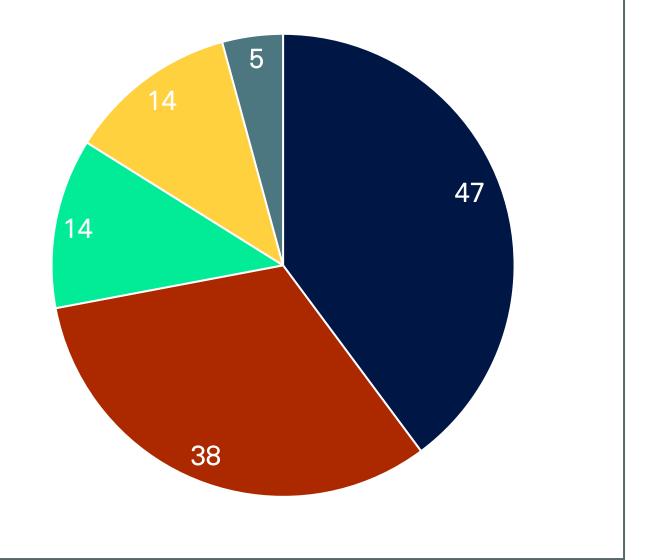
- Food Insecurity
- Emergency Housing
- Transitional Housing
- Bursaries & Financial Aid
- People with Lived Experience





Distribution of Transcripts

- NSCC
- University of Alberta
- Red Deer
- Lakehead University
- University of New Brunswick





Understanding our Convenience Sample

72.3%

Identified as female (she/her pronouns)

65.6%

Self-Identified as a Visible Minority

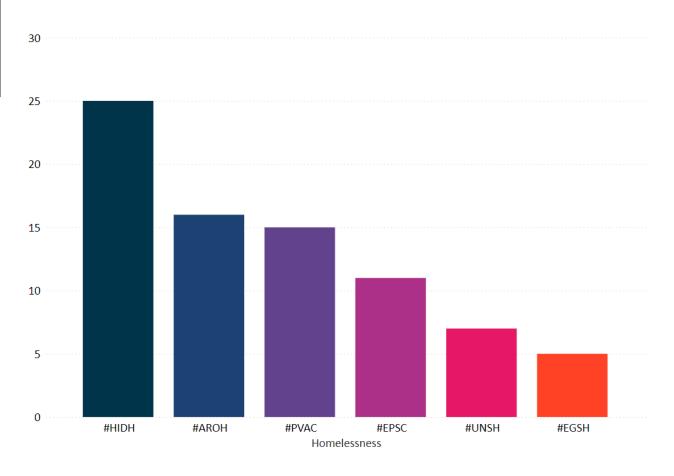
46.2%

Identified as Heterosexual 45.3%

25-34 years of age (at time of interview)



Defining Homelessness



- Hidden Homelessness
 39.1% of students interviewed had couch surfed or lived with friends.
- At Risk of Homelessness
 25% of students interviewed had been at risk of being homeless.
- Provisionally Accommodated
 23.4% of students interviewed had temporary
 and insecure housing.
- Episodic 17.2% of students interviewed had moved in and out of periods without shelter.
- Unsheltered 10.9% of students interviewed had no safe, sheltered place to sleep.
- Emergency Sheltered
 7.8% of students interviewed had accessed an emergency sheltered space.

The Student vs Staff Perspective





28% of staff interviewed had previously faced their own struggles with housing precarity



Reasons for Student Homelessness

Student

- 25%: Couldn't afford rent
- 17%: Escaping Conflict
- 15%: Internal Family Troubles

Staff

- 45%: Economic Barriers
- 37%: Lack of Available Housing
- 22%: Lack of Safe, Clean Housing



Effects of Housing Precarity

Student

- 78%: Feeling ashamed or embarrassed
- 71%: Hid/Hiding their current living situation from others
- 63%: Missing classes

Staff

- 35%: Negatively impacting mental health
- 26%: Poor academics
- 23%: Exacerbating preexisting mental health conditions



Why are students not accessing school services?

Student

- 40%: Lack of awareness
- 25%: Struggled to find information through school
- 22%: Didn't know of any services available to them through school

Staff

- 40%: Shame or embarrassment
- 34%: Lack of Awareness
- 26%: COVID-19 Impacts



Why are Students Not Accessing Third Party Services?



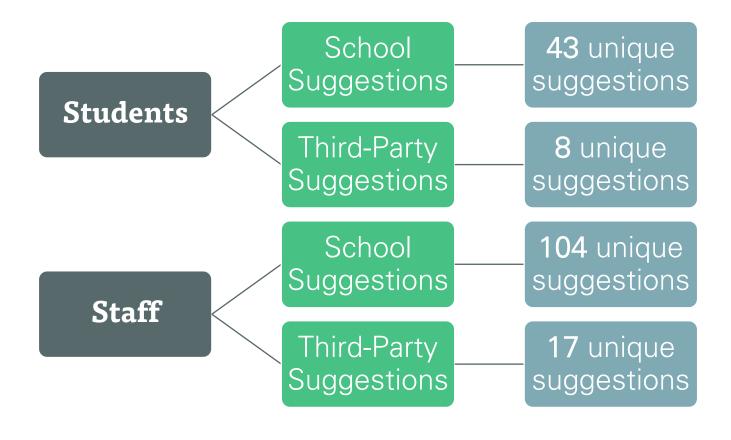
29.7% of students interviewed expressed that lack of awareness about these third-party services is a barrier to accessing them.



23.4% of students interviewed expressed that lack of communication is a barrier to accessing them.



Recommendations Overview





Recommendations for Schools (from students)



RAISING AWARENESS



CHEAPER CAMPUS HOUSING



MIDDLE TERM HOUSING/A SERVICE TO FIND HOUSING



Recommendations for Schools (from staff)







MORE CAMPUS HOUSING



MORE STAFF



Recommendations For Third-Parties


Students

Staff

14%: More Inclusive Options 8%: Student Rent Caps 8%: Cheaper Cost of Living 6%: Student Rent Caps 6%: Cheaper Cost of Living 4%:
More
Inclusive
Options



- Interim reports
- Media and social media outreach
- Develop student-driven research and support collaboration
- Publish articles and final report
- Set up information tabling for sites
- Officially launch the www.pssh.ca website
- Potential National Conference
- Create local networks



CONTACT AND INVESTIGATORS

PROJECT LEAD, DR. ERIC WEISSMAN, UNB SAINT JOHN

CO-LEADS:

KRISTA ROBSON PHD., RED DEER POLYTECHNIC

KEVIN FRIESE, MA., UNIVERSITY OF ALBERTA

LISA MADER, MEd., NOVA SCOTIA COMMUNITY COLLEGE REBECCA SCHIFF PHD., UNBC

info@pssh.ca www.pssh.ca